

Published on Web 10/07/2009

Electrogenerated IrO_x Nanoparticles as Dissolved Redox Catalysts for Water Oxidation

Takaaki Nakagawa, Natalie S. Bjorge, and Royce W. Murray*

Kenan Laboratories of Chemistry, University of North Carolina, Chapel Hill, North Carolina 27599-3290

Received July 28, 2009; E-mail: rwm@email.unc.edu

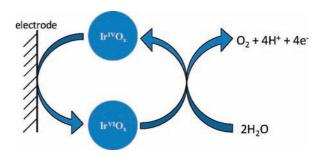
Using dissolved, freely diffusing molecules as electron transfer mediators is a common tactic in electrochemical redox catalysis. Using dissolved, freely diffusing inorganic nanoparticles as electron transfer mediators has seldom been considered, however. This paper reports mass transport-controlled Ir VIIV and Ir VOIII voltammetry in pH 13 solutions of Ir VO_x nanoparticles and the effectiveness of the Ir VIIV step in the redox catalysis of the oxidation of water (Scheme 1). The IrO_x nanoparticles are very small (1.6 \pm 0.6 nm dia., $average\ 66\ Ir$ /nanoparticle, see Supporting Information Figure S-1) and, being used in the same medium in which they are hydrolytically prepared, are assumed to be capped solely by hydroxide. We show that their Ir sites are fully electroactive.

Rotated Pt disk voltammetry (RDE, Figure 1) of a pH 13 solution 2.5 mM in Ir^{IV} sites (38 μ M in nanoparticles, based on avg IrO_x nanoparticle size) shows three waves. Two, with $E_{1/2} = 0.25$ and -0.62 V, are assigned to Ir^{V/IV} and Ir^{IV/III} oxidation state changes in the nanoparticles and are mass transport controlled as shown by linear plots of limiting current vs $\omega^{1/2}$ (inset) and concentration (see Figure S-2, inset). (RDE currents at intervening potentials are very small, meaning that the nanoparticles are initially in the Ir^{IV} state.) The currents steadily rising ^{4a} beyond the Ir^{V/IV} wave plateau (from ca. +0.45 V) reflect electrochemical generation of IrVI states in the nanoparticles that act as redox catalysts for the H₂O→O₂ oxidation in the recycling of Ir states in Scheme 1. Currents in this 4e⁻ catalytic wave, while proportional to nanoparticle concentration (Figure S-2, inset), are nearly independent of ω (Figure 1 inset, Δ), which clearly signifies a rate-limiting reaction step in the nanoparticles' reaction(s) with water. 4a Rotated ring-disk electrode (RRDE) results show that IrVIOx nanoparticles electrogenerated at +1.0 V (Figure 2) and at +0.55 V (Figure S-3) produce O₂ with 100% efficiency. (In the RRDE experiment, O₂ produced by Scheme 1 near the disk is swept to the ring electrode and reduced in a 2e⁻ O₂→H₂O₂ wave.) Based on the ring/disk current ratio, the observed collection efficiency N/2 exactly matches the 11% expected from the RRDE geometry (see Figure 2 caption). That is, the redox catalysis reaction of Scheme 1 quantitatively converts oxidative charge delivered to the nanoparticles to the production of O_2 .

This first electrochemical demonstration of water oxidation mediated by *dissolved* nanoparticles opens up the study of the water oxidation reaction (kinetics and mechanism) by manipulation of solution and transport parameters that are less readily controlled or ascertained for nanoparticles coated onto the electrode in an electrocatalytic film.

Indeed, we recently reported³ the electrocatalysis of water oxidation by films of similarly prepared IrO_x nanoparticles that were electroflocculated onto electrodes, and which display catalytic properties similar to those we report here for the dissolved IrO_x nanoparticles (see Figure S-4). Thus, at 100% current efficiency and 0.5 mA/cm², film³ and dissolved nanoparticles^{4b} exhibit $\eta = 0.29$ V. Both film and dissolved nanoparticle η results both surpass previous recent descriptions of electrocatalytic water oxidation (at

Scheme 1. Redox Catalysis of Water Oxidation with Dissolved, Diffusing IrO_x Nanoparticles



the same current density), by films on ITO electrodes (50–100 nm diameter citrate-stabilized IrO₂ nanoparticles, $\eta \approx 0.42$ V, pH 5.3),⁵ and by films containing Co²⁺ and phosphate ($\eta \approx 0.38$ V, pH 7).⁶

Another comparison of film and dissolved nanoparticles as catalysts is based on Ir site turnover frequency (TO, mol O_2 /Ir sites/s). To make this comparison, conditions were selected that demonstrably (see Figure S-5) avoid electroflocculation³ and consequent artifactual electrocatalysis by a nanoparticle film (e.g., the currents are due solely to diffusing nanoparticles.) In RDE voltammetry, the turnover (TO) frequency of iridium sites in dissolved IrO_x nanoparticles at 1.0 V and 300 rpm was estimated as $8-11 \ s^{-1}$ based on the ratio of currents at $+1.0 \ V$ (four electrons/Ir and Scheme 1 regeneration, $\eta=0.74 \ V$) to those at $+0.4 \ V$ (one electron, Ir^{V/IV} reaction, and no regeneration). The TO rate is independent of nanoparticle concentration (see Figure S-2) and is nearly the *same* as that $(6 \ s^{-1})$ measured³ for films of electrofloc-

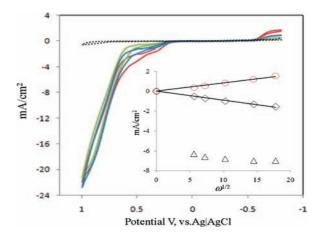


Figure 1. RDE (Pt disk) of deaerated pH 13 IrO_x nanoparticle solution (2.5 mM in Ir sites) at electrode rotation rate ω = 300 (ocher), 1000 (blue), and 3000 rpm (red). The dashed black line is RDE in nanoparticle-free deaerated pH 13 solution at 300 rpm. Potential scan rate 20 mVs-1. Inset shows Levich plots (eq 2) at -0.8 V (circle, Ir^{IV/III} wave), 0.4 V(diamond, Ir^{V/IV} wave) and 0.7 V (triangle, water oxidation by Ir^{VI}).

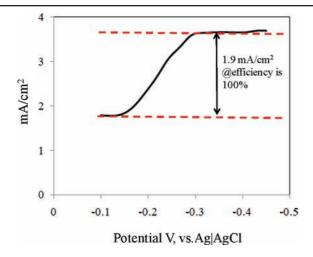


Figure 2. RRDE experiment. Oxygen reduction wave at Pt ring electrode (300 rpm) while Pt disk maintained at +1.0 V, in pH 13 deaerated IrO_x nanoparticle solution ([Ir] = 2.5 mM). Potential scan rate 5 mVs^{-1} . (During the scan, disk current decreased slightly (-17.1 to -16.3 mA cm⁻²). Ratio of ring to disk currents gives a collection efficiency (N/2) of 11%, which accounting for disk (4e) and ring (2e) reactions and calibrated N of 22%, corresponds to 100% current efficiency for water oxidation to O2.

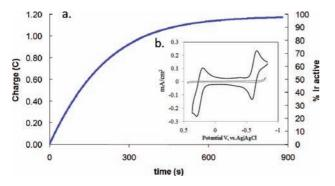


Figure 3. (a) Controlled potential coulometry on 5 mL of deaerated IrO₂ nanoparticle solution (containing 12.5 μ mol Ir site) at pH 13 using platinum mesh electrode with stirring. The potential step is from -0.45 to -0.75 V. The current is reduction of Ir^{IV} to Ir^{III} . (b) CV of deaerated IrO_2 nanoparticle solution where [Ir] = 2.5 mM (black line) and control CV (dashed black line). pH 13, Pt disk electrode, scan rate 20 mV s⁻¹.

culated IrO_x nanoparticles. This result, that surface electrocatalysis and solution redox catalysis can show identical kinetics, is consonant with expectations¹ of chemically modified electrodes when the current is not electron or mass transport but reaction rate limited.

The Ir sites in the nanoparticles are exhaustively electroactive, as shown by controlled potential coulometry (Figure 3a). The collected charge for $Ir^{IV} \rightarrow Ir^{III}$ conversion was 96% of the Ir site concentration known to be present in the solution from the hydrolytic synthesis from IrCl₆²⁻. This complete reactivity contrasts with experiments on Ir oxide films⁷ and 50 nm nanoparticle films,⁵ where only a small fraction (3.7% and 16%, respectively) of the total Ir sites were electroactive. This seems clearly to be a nanoparticle size effect, wherein the very small electron and proton transport distances enable Ir site reactivity throughout the nanoparticle. The similarity of η and TO for electroflocculated and dissolved IrO_r nanoparticles supports our previous³ assumption of exhaustively electroactive Ir sites in the nanoparticles comprising the electroflocculated films.

The voltammetry of the dissolved IrO_x nanoparticles at lower potentials is well-defined, as seen by RDE in Figure 1, inset and by CV in Figure 3b. The waves in the diffusion controlled CV, assigned to $Ir^{V/IV}$ and $Ir^{IV/III}$ reactions, are quasi-reversible (ΔE_{PEAK} = 70 mV) with formal potentials at $E^{\circ\prime}$ = -0.62 and 0.25 V, agreeing with RDE observations (Figure 1). The nanoparticle diffusion coefficient was calculated from CV peak currents (see Figure S-6) and Levich plots (Figure 1, inset) using

$$i_{\text{PEAK}} = 2.69 \times 10^5 n^{3/2} A D^{1/2} v^{1/2} C_{\text{Ir}}$$
 (1)

$$i_{\text{LJM}} = 0.62 nFAD^{2/3} v^{-1/6} \omega^{1/2} C_{\text{Ir}}$$
 (2)

where n = 1 and $C_{Ir} = Ir$ site concentration, following previous multielectron transfer work8 on dissolved redox polymers. The results, $D = 3.3 \times 10^{-6}$ and 4.0×10^{-6} cm²/s, respectively, are consistent with the prediction, $3.1(\pm 1.9) \times 10^{-6}$ cm²/s, of the Einstein-Stokes equation for a $1.6(\pm 0.6)$ nm nanoparticle,

$$D = kT/6\pi\eta r \tag{3}$$

The diffusing IrO_x nanoparticles seem well behaved as multielectron electroactive species, which is a favorable portent for application of voltammetric mass transport principles to more deeply probe reactivities with water and other species.

In conclusion, we describe the electrochemical properties of 1.6 \pm 0.6 nm IrO_x nanoparticles in aqueous solution. The nanoparticles' Ir^{IV/III} and Ir^{V/IV} reactions proceed at mass transport-controlled rates and are quasi-reversible. Bulk electrolysis reveals exhaustive electrochemical reactivity of the Ir nanoparticle sites, which we attribute to the small nanoparticle size allowing adequate electron and proton transport throughout. When driven to the IrVI state, the nanoparticles oxidize water to O2 at 100% current efficiency at overpotentials as small as 0.29 V.

Acknowledgment. This research was supported by grants from the NSF and Office of Naval Research, by a gift from Sony Corporation, and by equipment loaned from Pine Research Instrumentation.

Supporting Information Available: TEM, experimental details, and further RDE, RRDE, and CV results. This material is available free of charge via the Internet at http://pubs.acs.org.

References

- (1) (a) Savéant, J.-M. Chem. Rev. 2008, 108 (7), 2348–2378.
 (b) Cracknell, J. A.; Vincent, K. A.; Armstrong, F. A. Chem. Rev. 2008, 108 (7), 2439–
- (2) (a) Miller, D. S.; Bard, A. J.; McLendon, G.; Ferguson, J. J. Am. Chem. Soc. 1981, 103, 5336–5341. (b) Xiao, X.; Fan, F-R, F.; Zhou, J.; Bard, A. J. J. Am. Chem. Soc. 2008, 130, 16669–16677.
- (3) Nakagawa, T.; Beasley, C. A.; Murray, R. W. J. Phys. Chem. C 2009, 113, 12958-12961
- (4) (a) The interesting but vague current-potential features following the $\mbox{Ir}^{\mbox{\tiny V/IV}}$ current plateau, at the foot of the rise of water oxidation currents, and the linear Koutecky-Levich plots for the slight dependency on ω of currents at +0.7 V in Figure 1 inset are undergoing further analysis. (b) The dissolved nanoparticle η value corresponds to the result at ± 0.55 V (Figure S-3) demonstrating O2 production at 100% current efficiency
- (5) (a) Yagi, M.; Tomita, E.; Sakita, S.; Kuwabara, T.; Nagai, K. *J. Phys. Chem. B* **2005**, *109*, 21489–21491. (b) Kuwabara, T.; Tomita, E.; Sakita, S.; Hasegawa, D.; Sone, K.; Yagi, M. *J. Phys. Chem. C* **2008**, *112*, 3774–3779.
 (6) (a) Kanan, M. W.; Nocera, D. G. *Science* **2008**, *321*, 1072. (b) Surendranath,
- .; Dincă, M.; Nocera, D. G. J. Am. Chem. Soc. 2009, 131, 2615-2620.
- Fierro, S.; Nagel, T.; Baltruschat, H.; Comninellis, T. *Electrochem. Solid-State Lett.* **2008**, *7*, E20–E23.
- (8) Flanagan, J. B.; Margel, S.; Bard, A. J.; Anson, F. C. J. Am. Chem. Soc. **1978**, 100, 4248–4253.

JA9063298